

## LTBRZ3-C-R-30-PH | DATASHEET

# LED bar light with integrated driving electronics, 300 mm length, continuous, red 630 nm, 30° lens, with horizontal polarizing sheet





### **SPECIFICATIONS**

### **Lighting specifications**

Illumination area width	(mm)	295
Illumination area height	(mm)	25
Emission angle	(°)	30
Number of LEDs		12
Light color, peak wavelength		red, 630 nm
Spectral FWHM (nm		20.0
Illuminance <sup>1</sup>	(klux)	n.a.
Irradiance <sup>1</sup>	$(W/m^2)$	-
Diffuser		yes
Polarization film		horizontal

### **Electrical specifications**

Supply voltage <sup>2</sup>	(V) 24		
Peak power consumption	(W) 18		
Operating mode	Continuous		
Daisy chain		no	
Max continuous current	(A)	0.750	
Max pulse current	(A)	-	
Minimum Ton	(µs)	1000	
Maximum Ton	(ms)	-	
Max duty cycle	(%)	100	
Maximum Frequency	(Hz)	-	
Input connector		M12, 5 pins, male	
Output connector		-	
Cables <sup>3</sup>		CBLT014, CBLT015	

### **KEY ADVANTAGES**

### Integrated constant current driving electronics

### **Daisy-chain option**

Easily connect up to 6 lights together.

### Wide selection

295x25 mm active area. Available in red, white, green blue and Infrared

### 5-pin M12 connector

Compact lightweight design with reduced thickness (33 mm)

**The LTBRZ3 series** consists of high intensity LED bar lights with integrated constant current driving electronics that can be used in a wide variety of general purpose machine vision applications both as front lights or as backlights.

### **Mechanical specifications**

Width	(mm)	307	
Height	(mm)	66	
Thickness	(mm)	33	
Mass	(g)	400	
Clamping system		4x ø5 holes	

### **Environment**

Operating temperature	(°C)	0-40
Storage temperature	(°C)	0-50
Operating relative humidity	(%)	20-85, non condensing
IP rating		IP40
Installation		Indoor use only

### **Eye safety**

Risk group (CEI EN 62471:2010)	Exempt
--------------------------------	--------

- Measured at 200 mm for models with lenses. Measured at emitting surface for backlight models.
- $^{2}$  Tolerance  $\pm$  5 %
- <sup>3</sup> Not included. Must be ordered separately

### **COMPATIBLE PRODUCTS**

### Full list of compatible products available here.

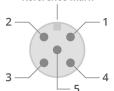


A wide selection of innovative machine vision components.



### **INPUT CONNECTOR PINOUT**





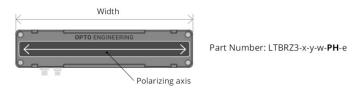
Pin	Function	Cable color
1	+24Vdc	Brown
2	NPN	White
3	GND	Blue
4	PNP	Black
5	Analogue	Grey or green

Device side

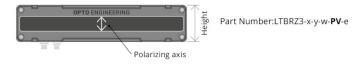
# 1 0.8 0.6 0.4 0.2 0.2 0.550 600 650 700 750

Wavelength [nm]

### **OPTIONAL POLARIZING SHEETS**



PV with vertical linear polarizer. Polarizing axis parallel to the active area height.



PH with horizontal linear polarizer. Polarizing axis parallel to the active area width.